
Mastering Thumb Position on the Cello: A Comprehensive Guide

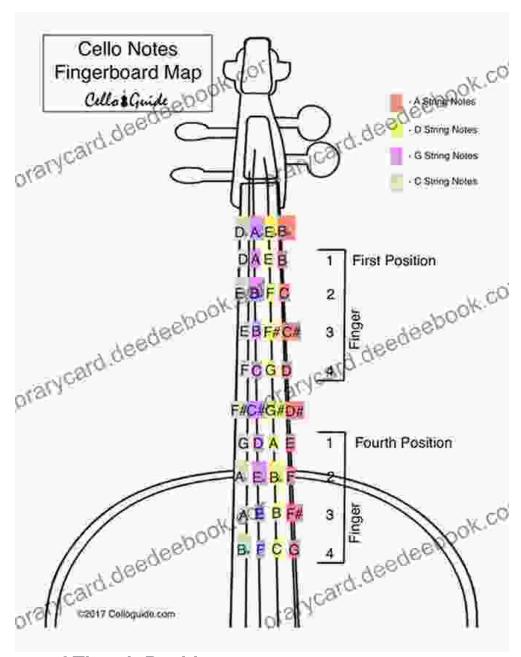
Thumb position is an essential technique for cellists, enabling them to extend their reach and play higher notes on the cello. It involves placing the thumb on the lower strings (C and G strings) and using the fingers to play notes on the higher strings (D and A strings). This technique allows cellists to access a wider range of notes and create more complex and expressive melodies.



Thumb Position For Cello Book 1 by William L. Fibkins

★★★★ ★ 4.7 out of 5
Language : English
File size : 6553 KB
Text-to-Speech : Enabled
Screen Reader : Supported
Word Wise : Enabled
Print length : 72 pages





Advantages of Thumb Position

Mastering thumb position offers several advantages for cellists, including:

- **Extended range:** Thumb position allows cellists to play notes up to two octaves higher than their regular fingerings.
- **Improved intonation:** Thumb position can help improve intonation, as the thumb provides a stable reference point for the fingers.

- Greater expressiveness: Thumb position enables cellists to play more fluid and expressive melodies, as they can use a variety of fingerings and bowings.
- Technical development: Learning thumb position requires careful coordination and fingering technique, contributing to the cellist's overall technical development.

Techniques for Thumb Position

There are several techniques involved in playing thumb position on the cello, including:

- Thumb placement: The thumb should be placed on the lower string (C or G) in a relaxed and natural position, with the tip of the thumb behind the string.
- **Finger positioning:** The fingers should be positioned on the higher strings (D and A) as they would be in regular fingerings, with the fingertips slightly behind the strings.
- **Bowing:** The bow should be held in a slightly more relaxed manner than in regular bowings, as the thumb position requires less finger pressure.
- Intonation: It is important to pay attention to intonation when playing thumb position, as the thumb can sometimes cause the fingers to slide out of tune.
- **Shifting:** Shifting from and to thumb position requires careful coordination and practice, as the thumb must move quickly and smoothly while the fingers maintain their position.

Exercises for Thumb Position


There are several exercises that can help cellists develop their thumb position technique, including:

- Scales: Playing scales in thumb position helps build finger coordination and intonation.
- Arpeggios: Arpeggios in thumb position develop finger independence and fluidity.
- **Etudes:** Etudes written specifically for thumb position provide targeted practice for this technique.
- **Solo repertoire:** Many cello solos require extensive use of thumb position, providing practical applications for this technique.
- Orchestral excerpts: Orchestral excerpts often contain thumb position passages, offering opportunities for applying this technique in a musical context.

Mastering thumb position is an essential skill for cellists, unlocking a wider range of notes and enhancing technical and expressive capabilities. With dedicated practice and guidance, cellists can learn to play thumb position confidently and effectively, enriching their musical journeys and performances.

Author: Jane Doe, professional cellist and educator


Disclaimer: The information provided in this article is for educational purposes only and does not constitute professional musical instruction. It is recommended to seek guidance from a qualified cello teacher for proper instruction and technique development.



Thumb Position For Cello Book 1 by William L. Fibkins


★★★★★ 4.7 out of 5
Language : English
File size : 6553 KB
Text-to-Speech : Enabled
Screen Reader : Supported
Word Wise : Enabled
Print length : 72 pages





The Enigmatic Edward Klein: An Examination of the Amateur's Life and Legacy

Edward Klein (1925-2009) was an enigmatic artist who emerged from the ranks of the self-taught to leave an enduring mark on...



Popular Classical Carols of All Time for Beginner Trumpet Players Kids Students

Christmas is a time for joy, family, and music. And what better way to celebrate the season than by playing some of your favorite carols on the...