
# Mix and Match Crochet Animals: A Unique and Creative Way to Craft Adorable Critters

In the realm of crafting, where creativity knows no bounds, there exists a delightful and whimsical art form that combines crochet with the joy of customization: mix and match crochet animals. This innovative technique empowers crocheters of all levels to create an endless array of adorable critters, each with its own unique personality and charm.

At the heart of mix and match crochet animals lies a concept of interchangeable parts. Crocheters can create individual components such as heads, bodies, tails, and limbs, and then mix and match them to form an assortment of animals. This approach not only enhances the creative possibilities but also allows for endless customization.



### Mix and Match Crochet Animals: Amigurumi Crochet patterns (Mix and Match Series) by Sayjai Thawornsupacharoen

4.7 out of 5

Language : English

File size : 18987 KB

Text-to-Speech : Enabled

Screen Reader : Supported

Enhanced typesetting : Enabled

Print length : 175 pages

Lending : Enabled



**Techniques and Materials for Mix and Match Crochet Animals** 

To embark on this enchanting crochet journey, a few essential techniques and materials are required:

- Crochet Basics: Familiarity with basic crochet stitches such as single crochet, double crochet, and slip stitch is essential.
- Yarn: A variety of yarn weights and textures can be used, depending on the desired look and feel of the animals.
  - Light Worsted Weight Yarn: A good choice for small and delicate animals.
  - Medium Worsted Weight Yarn: Versatile and suitable for a range of animal sizes.
  - Bulky Weight Yarn: Ideal for larger and more plush animals.
- Crochet Hook: The size of the crochet hook should correspond with the yarn weight used.
- Yarn Needle: For sewing the parts together and adding details.
- Stuffing: Polyester fiberfill or cotton balls can be used to fill the animals.
- Safety Eyes: Optional, but can add a realistic touch to the animals.

#### **Patterns and Inspiration for Mix and Match Crochet Animals**

The internet and craft books offer a treasure trove of patterns and inspiration for mix and match crochet animals. Here are a few popular resources to get you started:

- **Etsy:** A marketplace where independent designers sell a vast collection of mix and match crochet animal patterns.
- Ravelry: An online community and database where crocheters share patterns and ideas, including many for mix and match animals.
- Pinterest: A visual search engine where you can discover countless images and tutorials related to mix and match crochet animals.
- Crochet Magazines: Many crochet magazines feature articles and patterns for mix and match animals.

#### **Creative Possibilities of Mix and Match Crochet Animals**

The creative possibilities with mix and match crochet animals are truly limitless. Here are just a few ideas to inspire your imagination:

- Create a Family of Animals: Crochet a collection of animals with different heads, bodies, and tails to create a charming family.
- Design Fantasy Creatures: Combine parts from different animals to create whimsical and imaginative creatures.
- Personalize Gifts: Create unique and thoughtful gifts by customizing animals with the recipient's favorite colors, patterns, and details.
- Decorate Your Home: Use mix and match crochet animals to add a touch of whimsy and charm to your home decor.

#### Step-by-Step Guide to Making a Mix and Match Crochet Animal

To help you get started, here's a step-by-step guide to making a simple mix and match crochet animal:

#### **Materials:**


- Medium worsted weight yarn in two or more colors
- 4.0 mm crochet hook
- Yarn needle
- Polyester fiberfill or cotton balls
- Safety eyes (optional)

#### **Instructions:**

#### Head:

- 1. **Round 1:** Magic ring, 6 sc. (6)
- 2. Round 2: 2 sc in each sc around. (12)

3.



### Mix and Match Crochet Animals: Amigurumi Crochet patterns (Mix and Match Series) by Sayjai Thawornsupacharoen

4.7 out of 5

Language : English

File size : 18987 KB

Text-to-Speech : Enabled


Screen Reader : Supported

Enhanced typesetting : Enabled

Print length : 175 pages

Lending : Enabled





# The Enigmatic Edward Klein: An Examination of the Amateur's Life and Legacy

Edward Klein (1925-2009) was an enigmatic artist who emerged from the ranks of the self-taught to leave an enduring mark on...



# Popular Classical Carols of All Time for Beginner Trumpet Players Kids Students

Christmas is a time for joy, family, and music. And what better way to celebrate the season than by playing some of your favorite carols on the...