
The Official DVSA Guide to Learning to Ride

Riding a motorcycle can be a great way to get around, have fun, and save money. But it's important to remember that motorcycles are also dangerous, and it's important to learn to ride safely and confidently.



The Official DVSA Guide to Learning to Ride

by lePetitLitteraire,

Item Weight

★ ★ ★ ★ 4.5 out of 5 Language : English : 15441 KB File size Text-to-Speech : Enabled Screen Reader : Supported Enhanced typesetting: Enabled Word Wise : Enabled Print length : 230 pages Hardcover : 614 pages

Dimensions : 6 x 1.31 x 9 inches

: 2.13 pounds



This guide from the DVSA is designed to help you do just that. It covers everything you need to know about learning to ride a motorcycle, from choosing the right bike and getting the proper training to passing your motorcycle test and riding safely on the road.

Choosing the Right Bike

The first step to learning to ride a motorcycle is choosing the right bike.

There are many different types of motorcycles available, so it's important to do your research and find one that's right for you.

Here are a few things to consider when choosing a motorcycle:

- Your experience level: If you're a new rider, you'll want to choose a bike that's easy to ride and has a low center of gravity. As you gain experience, you can move on to more powerful bikes.
- Your height and weight: It's important to choose a bike that's the right size for you. If you're too tall or too short, you'll have difficulty controlling the bike.
- Your budget: Motorcycles can range in price from a few thousand dollars to tens of thousands of dollars. It's important to set a budget before you start shopping so that you don't overspend.

Getting the Proper Training

Once you've chosen a motorcycle, it's important to get the proper training. There are many different motorcycle training courses available, so it's important to find one that's right for you.

Here are a few things to look for when choosing a motorcycle training course:

- Reputation: Make sure the training course you choose has a good reputation. You can read reviews online or talk to other riders to get their recommendations.
- Curriculum: The training course should cover all the essential skills you need to ride a motorcycle safely. This includes things like basic riding techniques, cornering, and braking.

 Cost: Motorcycle training courses can vary in price, so it's important to compare costs before you make a decision.

Passing Your Motorcycle Test

Once you've completed a motorcycle training course, you'll need to pass your motorcycle test. The motorcycle test is a two-part test that consists of a written test and a riding test.

The written test covers the rules of the road, motorcycle safety, and basic motorcycle maintenance. The riding test assesses your ability to ride a motorcycle safely and confidently.

To prepare for your motorcycle test, you should study the DVSA's official motorcycle test handbook and practice riding your motorcycle in a variety of conditions.

Riding Safely on the Road

Once you've passed your motorcycle test, you're ready to start riding on the road. However, it's important to remember that riding a motorcycle is still dangerous, and it's important to ride safely and defensively.


Here are a few tips for riding safely on the road:

- Wear a helmet: Wearing a helmet is the single most important thing you can do to protect yourself in the event of a crash.
- Be visible: Make sure other drivers can see you by wearing bright clothing and using your headlights and taillights.

- Ride defensively: Always be aware of your surroundings and anticipate the actions of other drivers.
- Don't drink and ride: Alcohol impairs your judgment and reaction time, so it's important to never drink and ride.

Learning to ride a motorcycle can be a great way to get around, have fun, and save money. But it's important to remember that motorcycles are also dangerous, and it's important to learn to ride safely and confidently.

This guide from the DVSA provides all the information you need to learn to ride a motorcycle safely and confidently. So what are you waiting for? Get started today!



The Official DVSA Guide to Learning to Ride

by lePetitLitteraire,


Item Weight

★ ★ ★ ★ ★ 4.5 out of 5 Language : English File size : 15441 KB Text-to-Speech : Enabled Screen Reader : Supported Enhanced typesetting: Enabled Word Wise : Enabled Print length : 230 pages Hardcover : 614 pages

Dimensions : 6 x 1.31 x 9 inches

: 2.13 pounds





The Enigmatic Edward Klein: An Examination of the Amateur's Life and Legacy

Edward Klein (1925-2009) was an enigmatic artist who emerged from the ranks of the self-taught to leave an enduring mark on...



Popular Classical Carols of All Time for Beginner Trumpet Players Kids Students

Christmas is a time for joy, family, and music. And what better way to celebrate the season than by playing some of your favorite carols on the...